6th - 10th October 1996





<u>Men</u>

1	Australia	OC
2	Italy	EU
3	Germany	EU
4	France	EU
5	Great Britain	EU
6	Netherlands	EU
7	New Zealand	OC
8	South Africa	AF
9	Japan	AS
10	Portugal	EU
11	Indonesia	OC
12	Hong Kong	AS
13	Brazil	AM
14	Chinese Taipei	AS
15	Canada	AM

Women

1	Great Britain	EU
2	Australia	OC
3	Germany	EU
4	France	EU
5	New Zealand	OC





Time	Game No.	Category	Group	Team A	Team B	Final Score
Day 1						
10.00 AM	1	Men	D	NEW ZEALAND	JAPAN	12-3
10.30 AM	2	Men	В	NETHERLANDS	CANADA	15-0
11.00AM	3	Men	В	FRANCE	BRAZIL	14-1
11.30AM	4	Women	Α	AUSTRALIA	JAPAN	13-0
12.00 PM	5	Women	Α	GERMANY	NEW ZEALAND	4-2
12.30 PM	6	Women	Α	GREAT BRITAIN	CANADA	15-0
1.00 PM	7	Men	D	GERMANY	JAPAN	10-1
2.00 PM	8	Men	В	CANADA	FRANCE	1-12
2.30 PM	9	Men	В	NETHERLANDS	BRAZIL	12-0
3.00 PM	10	Women	Α	JAPAN	CANADA	4-3
3.30 PM	11	Women	Α	AUSTRALIA	NEW ZEALAND	5-2
4.00 PM	12	Women	Α	GREAT BRITAIN	FRANCE	2-1
4.30 PM	13	Men	C	GREAT BRITAIN	PORTUGAL	7-1
5.00 PM	14	Men	C	ITALY	IDONESIA	20-0
5.30 PM	15	Men	Α	AUSTRALIA	HONG KONG	11-2
6.00 PM	16	Men	Α	CHINESE TAIPEI	SOUTH AFRICA	1-4
6.30 PM	17	Men	С	GREAT BRITAIN	INDONESIA	19-0
7.00 PM	18	Men	С	PORTUGAL	ITALY	0-11
7.30 PM	19	Men	Α	AUSTRALIA	SOUTH AFRICA	15-0
8.00 PM	20	Men	Α	HONG KONG	CHINESE TAIPEI	5-1





Time	Game No.	Category	Group	Team A	Team B	Final Score
Day 2						
10.00 AM	21	Women	Α	CANADA	NEW ZEALAND	0-12
10.30 AM	22	Women	Α	AUSTRALIA	GERMANY	4-3
11.00AM	23	Women	Α	JAPAN	FRANCE	0-10
11.30AM	24	Men	D	GERMANY	NEW ZEALAND	0-2
12.30 PM	25	Men	В	NETHERLANDS	FRANCE	5-3
1.00 PM	26	Men	В	BRAZIL	CANADA	2-3
1.30 PM	27	Women	Α	NEW ZEALAND	FRANCE	2-8
2.00 PM	28	Women	Α	CANADA	GERMANY	0-12
2.30 PM	29	Women	Α	JAPAN	GREAT BRITAIN	0-10
3.00 PM	30	Men	С	GREAT BRITAIN	ITALY	1-1
3.30 PM	31	Men	С	INDONESIA	PORTUGAL	7-6
4.00 PM	32	Men	Α	AUSTRALIA	CHINESE TAIPEI	13-0
4.30 PM	33	Men	Α	SOUTH AFRICA	HONG KONG	8-3
10.00 AM	34	Men	Υ	INDONESIA	BRAZIL	5-3
10.30 AM	35	Men	Υ	JAPAN	CHINESE TAIPEI	4-0
11.30AM	36	Men	Χ	CANADA	PORTUGAL	0-3
12.30 PM	37	Men	Υ	INDONESIA	CHINESE TAIPEI	1-1
1.00 PM	38	Men	Υ	BRAZIL	JAPAN	2-5
1.30 PM	39	Women	Α	FRANCE	GERMANY	0-0
2.00 PM	40	Women	Α	NEW ZEALAND	GREAT BRITAIN	1-8
2.30 PM	41	Women	Α	CANADA	AUSTRALIA	0-14
3.00 PM	42	Men	Υ	INDONESIA	JAPAN	3-5
3.30 PM	43	Men	Υ	CHINESE TAIPEI	BRAZIL	2-5
4.00 PM	44	Men	Χ	HONG KONG	PORTUGAL	1-5
4.30 PM	45	Women	Α	GERMANY	GREAT BRITAIN	3-4
5.00 PM	46	Women	Α	FRANCE	AUSTRALIA	4-2
5.30 PM	47	Women	Α	NEW ZEALAND	JAPAN	12-2
6.00 PM	48	Men	Χ	HONG KONG	CANADA	4-3
6.30 PM	49	Women	Α	GREAT BRITAIN	AUSTRALIA	1-4
7.00 PM	50	Women	Α	GERMANY	JAPAN	15-1
7.30 PM	51	Women	Α	FRANCE	CANADA	7-0





Time	Game No.	Category	Group	Team A	Team B	Final Score
Day 3						
10.00 AM	52	Women	5-7 PO	JAPAN	CANADA	4-1
10.30 AM	53	Men	13-15 PO	CANADA	CHINESE TAIPEI	2-4
11.30AM	54	Women	5-7 PO	NEW ZEALAND	JAPAN	9-1
12.00 PM	55	Men	13-15 PO	BRAZIL	CHINESE TAIPEI	3-2
12.30 PM	56	Men	٧	AUSTRALIA	GERMANY	2-4
1.00 PM	57	Men	٧	NETHERLANDS	GREAT BRITAIN	6-2
1.30 PM	58	Men	W	ITALY	FRANCE	4-3
2.00 PM	59	Men	W	NEW ZEALAND	SOUTH AFRICA	9-1
2.30 PM	60	Men	9-12 PO	PORTUGAL	INDONESIA	6-3
3.00 PM	61	Men	9-12 PO	JAPAN	HONG KONG	3-2
3.30 PM	62	Men	٧	AUSTRALIA	GREAT BRITAIN	2-1
4.00 PM	63	Men	٧	GERMANY	NETHERLANDS	3-3
4.30 PM	64	Men	W	ITALY	SOUTH AFRICA	11-3
5.00 PM	65	Men	W	FRANCE	NEW ZEALAND	8-2
5.30 PM	66	Men	9-12 PO	INDONESIA	HONG KONG	8-2
6.00 PM	67	Men	9-12 PO	PORTUGAL	JAPAN	4-5
6.30 PM	68	Men	٧	AUSTRALIA	NETHERLANDS	5-3
7.00 PM	69	Men	٧	GREAT BRITAIN	GERMANY	2-3
7.30 PM	70	Men	W	ITALY	NEW ZEALAND	6-3
8.00 PM	71	Men	W	SOUTH AFRICA	FRANCE	1-9
8.30 AM	72	Women	SF1	AUSTRALIA	GREAT BRITAIN	7-6
9.00 AM	73	Women	SF2	FRANCE	GERMANY	1-2
9.30 AM	74	Men	SF1	GERMANY	ITALY	3-4
10.00 AM	75	Men	SF2	AUSTRALIA	FRANCE	5-3
10.30 AM	76	Men	5-8 PO	NETHERLANDS	SOUTH AFRICA	5-2
11.00AM	77	Men	5-8 PO	NEW ZEALAND	GREAT BRITAIN	4-8
12.00 PM	78	Women	PF	GREAT BRITAIN	GERMANY	5-2
12.45 PM	79	Men	PF	GERMANY	AUSTRALIA	3-4
1.30 PM	80	Men	7-8 PO	SOUTH AFRICA	NEW ZEALAND	2-9
2.15 PM	81	Men	5-6 PO	NETHERLANDS	GREAT BRITAIN	1-5
3.00 PM	82	Women	GF	AUSTRALIA	GREAT BRITAIN	2-4
3.45 PM	83	Women	GF	ITALY	AUSTRALIA	1-2





	GOAL SCORERS MEN					
RANK	PLAYER NAME	PLAYER NUMBER	TEAM	GOALS	GAMES	GOAL AVERAGE
1	Franco Feci	10	Italy	20	8	2.50
2	Erwin Roos	4	Netherlands	19	8	2.38
3	Duncan Cochrane	6	Australia	14	9	1.56
4	Steven Hemsley	4	Australia	12	9	1.33
5	Wing Kwong Yuen	8	Hong Kong	11	7	1.57
6	Rafael Barberi	4	Brazil	11	7	1.57
7	Gianni Illiano	1	Italy	11	8	1.38
8	Alan Vessey	1	Great Britain	11	8	1.38
9	Brett Houghton	3	Australia	11	9	1.22
10	Nick Brunett	4	New Zealand	10	7	1.43
11	Kohei Asano	6	Japan	10	8	1.25
12	Jenal	3	Indonesia	10	8	1.25
13	Keith McChlery	5	Australia	10	9	1.11
14	Sebastian Fourey	3	France	9	7	1.29
15	Troy Lipsham	6	New Zealand	9	7	1.29
16	Peter Kaulfuss	7	Germany	8	7	1.14
17	Ammirudin	4	Indonesia	8	8	1.00
18	Graham Bayne	5	Great Britain	8	8	1.00
19	Rene Veltien	1	Netherlands	8	8	1.00
20	Ruud van der Steen	2	Netherlands	8	8	1.00





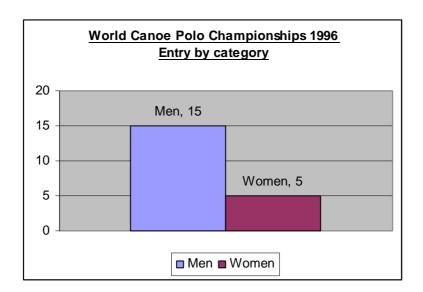
	GOAL SCORERS WOMEN					
RANK	PLAYER NAME	PLAYER NUMBER	TEAM	GOALS	GAMES	GOAL AVERAGE
1	Ginny Coyles	3	Great Britain	15	9	1.67
2	Robyn Gibbard	1	New Zealand	14	7	2.00
3	Juliette Makin	5	Australia	12	8	1.50
4	Jackie Marlow	7	Great Britain	10	9	1.11
5	Susan Berry	2	Great Britain	10	9	1.11
6	Kirsten Demanser	2	New Zealand	9	7	1.29
7	Isis Kempin	4	Germany	9	8	1.13
8	Veronique Amiard	4	France	8	6	1.33
9	Gail Songberg	2	Australia	8	7	1.14
10	Dianne Ratcliff	6	Great Britain	8	9	0.89
11	Valerie Aldaberon	5	France	7	5	1.40
12	Ortrud Schauermann	8	Germany	6	8	0.75
13	Monika Fricke	1	Germany	6	8	0.75
14	Katrin Schmalenbach	6	Germany	6	8	0.75
15	Anne Duncan	1	Australia	6	8	0.75
16	Morwenna Griffiths	10	Australia	5	2	2.50
17	Isabelle Boulnois	12	France	5	6	0.83
18	Antonia Kieran	9	Australia	5	7	0.71
19	Jenny Hourigan	3	Australia	5	7	0.71
20	Megumi Takeda	1	Japan	5	8	0.63





Africa	1
America	2
Asia	3
Europe	6
Oceania	3
	15

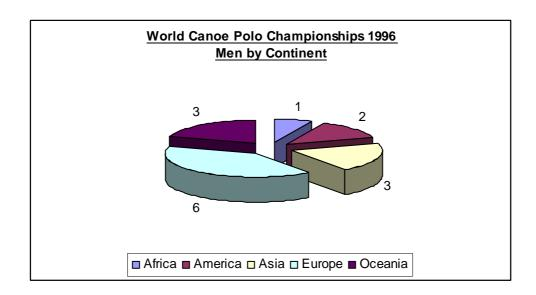
Europe	3
Oceania	2
	5

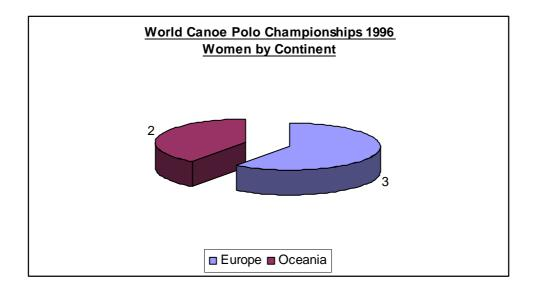


6th - 10th October 1996









8 of 8