



CANOE SLALOM 2023 - RULES APPENDICES



VERSIONS

Version 1 – original version – December 2022



CONTENTS

APPENDIX 1 - PROGRESSION SYSTEM FOR ICF CANOE SLALOM; CANOE & KAYAK EVENTS IN COMPETITIONS (LEVEL 1 TO 3)4
APPENDIX 2 – COMPETITION FORMAT OF THE CANOE SLALOM WORLD CUP FINAL . 5
APPENDIX 3 – THE WORLD CUP STANDINGS POINT ALLOCATION (CANOE & KAYAK AND KAYAK CROSS)6
APPENDIX 4 – THE ICF CANOE SLALOM WORLD RANKING POINTS FORMULA 9
APPENDIX 5 – WORLD CUP ENTRY POLICY14
APPENDIX 6 - KAYAK CROSS QUALIFICATION PHASE FORMAT 14
APPENDIX 7 - KAYAK CROSS EVENT FORMAT AT THE OLYMPIC GAMES 16
APPENDIX 8 - KAYAK CROSS BRACKET TABLES17



APPENDIX 1 - Progression system for ICF Canoe Slalom; Canoe & Kayak events in competitions (level 1 to 3)

For the 2023 season the progression to the semi-final and final for World Championships, all World Cups and ICF Ranking races will be as follows:

Event	To the Semi-final from Heats 1 st run score	To the Semi-final from Heats 2 nd run score	To the Final
MK1	30	10	10
WK1	20	10	10
MC1	20	10	10
WC1	20	10	10

There is no change to the progressions from the 2022 season except XC2 removed.

For ICF Ranking competitions (level 3) the format can be one heat run and then a final (rule 5.2.1), in this case 10 Athletes will progress to the final for each event.

For World Championships and the World Cups, the progression is amended as follows in the case of low participation:

Start field	Progression
MK1 – less than 41 WK1 – less than 31 MC1 – less than 31 WC1 – less than 31	No heats All Athletes direct to semi final 10 progress to final from semi final
All events - less than 11	No heats and no semi final Direct final



APPENDIX 2 – Competition Format of the Canoe Slalom World Cup Final

The competition format for the 2023 World Cup Final will follow the Olympic Games Format which varies from the rest of the World Cup Competitions.

For Canoe & Kayak all Athletes will participate in two heats runs – best run counts. Then the Olympic Games numbers will progress to the Semi-final and Final. (see Rule 12.5.3)

Number of Heats entries	Number of athletes progressing to the Semi-final	Number of athletes progressing to the final
17 to 18	15	
19 to 20	16	
21 to 22	18	12
23 to 24	20	12
25 to 26	22	
27 and more	24	

For Kayak Cross the Qualification Phase will have three sections; Time Trials, Repechage 1, and Repechage 2 (Last Chance). Progression to each section will be as follows:

	Number of Entries
Athletes eliminated directly from Time trial based on rank	All ranked 39th or higher
Time trial rank progress directly to Elimination phase	1- 22
Time trial rank selected for Repechage 1	23 - 38
Bracket	4*4
Repechage 1 selected for Elimination phase (top two Athletes from each bracket)	8
Repechage 2 (Last Chance)	8
Bracket	2*4
Repechage 2 (Last Chance) selected for Elimination phase (winning Athlete from each bracket)	2
Total qualified for Elimination	32
Total eliminated from Repechage 1 & 2	6



APPENDIX 3 – The World Cup standings point allocation (Canoe & Kayak and Kayak Cross)

A. Canoe & Kayak

- There is no change to the points allocation from the 2022 season.
- The World Cup Final will attract double points.
- An Athlete will be awarded zero (0) points for any race in the 2023 World Cup Series in which they do not compete.
- See point allocation table below.

B. Kayak Cross

- There is no change to the points allocation from the 2022 season.
- The World Cup Final will attract double points.
- An Athlete will be awarded zero (0) points for any race in the 2023 World Cup Series in which they do not compete.
- See point allocation table below.





C. Canoe & Kayak - point allocation table

Rank	K1M	K1W	C1M	C1W
1	60	60	60	60
2	55	55	55	55
3	50	50	50	50
4	44	46	46	46
5	43	44	44	44
6	43			
7		42 40	42 40	42 40
8	41		38	
9	39	38 36	36	38 36
10	38	34	34	34
11	34			
		32	32	32
12	33 32	31 30	31 30	31 30
14	31	29	29	
				29
15 16	30 29	28 27	28 27	28 27
17	28	26	26	26
18	27	25	25	25
19	26	24	24	24
20	25	23	23	23
21	24	22	22	22
22	23	21	21	21
23	22	19	19	19
24	21	17 15	17 15	17 15
25	20 19	13	13	
26 27	18	11	11	13
28	17	9	9	11 9
29	16	7	7	7
30	15	5	5	5
31	14	2	2	2
32	13	2	2	2
33	12	2	2	2
34	11	2	2	2
35	10	2	2	2
36	9	2	2	2
37	8	2	2	2
38	7	2	2	2
39	6	2	2	2
40	5	2	2	2
41	2	2	2	2





D. Kayak Cross – point allocation table

	WORLD CUP			WORLD CUP FINA	L
Rank	Points	Last phase achieved	Rank	Points	Last phase achieved
1	60		1	120	
2	55	Final	2	110	Final
3	50	Final	3	100	Final
4	45		4	90	
5	40		5	80	
6	35	Semi finals	6	70	Semi finals
7	30	Seriii iiiiais	7	60	Semi imais
8	25		8	50	
9	19		9	38	
10	17		10	34	
11	15		11	30	
12	13	Quarterfinals	12	26	Quarterfinals
13	11	Quartermais	13	22	Quartermais
14	9		14	18	
15	7		15	14	
16	5		16	10	
17	4		17	8	
18	4		18	8	
19	4		19	8	
20	4		20	8	
21	4		21	8	
22	4		22	8	
23	4		23	8	
24	4	Heats	24	8	Heats
25	4		25	8	
26	4		26	8	
27	4		27	8	
28	4		28	8	
29	4		29	8	
30	4		30	8	
31	4		31	8	
32	4		32	8	
33	2		33	4	
34	2	Qualification	34	4	Qualification
35	2	phase	35	4	phase
	2		•••	4	



APPENDIX 4 - The ICF Canoe Slalom World Ranking Points formula

Canoe & Kayak events & ICF points calculation

A. Events

MK1	Men's Kayak
WK1	Women's Kayak
MC1	Men's Canoe
WC1	Women's Canoe

B. Ranking list

The ICF Canoe Slalom Ranking List is established by taking the average of the best 5 ICF Ranking Points achieved by any athlete participating in the ICF Canoe Slalom Ranking Series of events.

Events included in the calculation of the ICF Canoe Slalom Ranking span a two-year period. Therefore, all races in the two-year period directly before the relevant release date are considered and the best 5 counted for each Athletes ranking. Note: due to the pandemic for the 2023 season the period the ranking is calculated from may vary from the previous 2 years.

Athletes having 5 or more results, whilst still averaging the best 5 results, are ranked above all Athletes having only 4 results; those with only 4 results are ranked above those with 3 results. Athletes with 3 results are ranked above Athletes with 2 results and Athletes with 1 result are ranked at the bottom of the list.

C. ICF points Calculation

1. Principle

ICF points are calculated separately for each phase (Heats, Semi final or Final) in which a Athlete participates. The lowest point value out of those 3 is the ICF points earned by the Athlete for that event at the competition.

2. General Formula for Race ICF Points

$$IcfPoints = PhaseOffset + \frac{PhaseFactor \times Score}{ScoreLeader} - PhaseFactor + QualityFactor$$



Phase Offset

Phase	Phase Offset
Heats	20
Semi final	10
Final	0

Quality Factor

o ICF competition Level 1 and Level 2

For ICF CSL World Cups, World Championships and Olympic Games the Quality Factor is "0"

o ICF competition Level 3

The "Quality Factor" is calculated by identifying the five (5) competing Athletes who are ranked highest on the ICF CSL Ranking list. The ICF Ranking points for these Athletes are averaged and this becomes the "Quality Factor" for that event.

Any entered boat who receives a DNS in both Heats runs will not be considered in the Quality Factor calculation.

- **Score:** results of the boat in seconds
- Score Leader: results of the fastest boat in that phase in seconds

3. Sample Calculation of ICF Points

a) Example 1

- Competition phase → Final, therefore Phase Offset = 0,
- Phase Factor = 150
- Competition is a World Championships, therefore **Quality Factor** = 0
- Boat 1 score = 89.60 seconds
- Boat 2 score = 90.82 seconds
- Boat 3 score = 141.91 seconds

Points for Boat 1 (winner of finals) = 0 + ((150 * 89.6)/89.6)-150+0 = 0.00 Points for Boat 2 = 0 + ((150 * 90.82)/89.6)-150+0 = 2.042 = 2.04 Points for Boat 3 = 0 + ((150 * 141.91)/89.6)-150+0 = 87.572 = 87.57



b) Example 2

- Competition phase = Semi Finals therefore phase offset = 10,
- Phase Factor = 150
- Competition is a World Cup, therefore Quality Factor = 0
- Boat 1 score = 101.76 seconds
- Boat 2 score = 100.86 seconds
- Boat 3 score = 103.19 seconds,

```
Points for Boat 1 = 10 + ((150 * 101.76) / 100.86) - 150 = 12.8256 = 12.83
Points for Boat 2 (winner of the semifinal) = 10 + ((150 * 100.86) / 100.86) - 150 = 10
Points for Boat 3 = 10 + ((150 * 103.19) / 100.86) - 150 = 13.4561 = 13.46
```

For Boat 3 the semi final ranking points are better than ranking points they score in the finals phase due to a "50" second penalty received in the Finals, their semi final points would be used as their ranking points for this race.

The calculation of ranking points for the heats phase would follow the same formula as above using 20 as the Phase Offset.

Kayak Cross Events & ICF Points Calculation

A. Events

MX1	Men's Kayak Cross
WX1	Women's Kayak Cross

B. Ranking list

The ICF Kayak Cross Ranking List is established by the addition of the best 5 ICF Ranking Points achieved by any athletes participating in the ICF Kayak Cross Ranking Series of events.

Events included in the calculation of the ICF Kayak Cross Ranking span a two-year period. Therefore, all races in the two-year period directly before the relevant release date are considered and the best 5 are counted for each Athletes ranking.

Athletes having 5 or more results, whilst still adding the best 5 results, are ranked above all Athletes having only 4 results; those with only 4 results are ranked above those with 3 results. Athletes with 3 results are ranked above Athletes with 2 results and Athletes with 1 result are ranked at the bottom of the list.



C. ICF points Calculation

1. Principle

ICF points are attributed from the allocation table based on the final results of a competition in which an Athlete participates and depending on the level of the competition.

2. Point (P) allocation table

Final Ranking	Points (P)								
1	50	11	30	21	20	31	10	41	2
2	46	12	29	22	19	32	9	42	2
3	42	13	28	23	18	33	8	43	2
4	38	14	27	24	17	34	7	44	2
5	36	15	26	25	16	35	6	45	2
6	35	16	25	26	15	36	5	46	2
7	34	17	24	27	14	37	4	47	2
8	33	18	23	28	13	38	3	48	2
9	32	19	22	29	12	39	2		2
10	31	20	21	30	11	40	2		2

Special cases during qualification phase:

Qualification Phase Results	Points (P)
DNF	1
FLT	1
RAL	0
DSQ	0
DNS	0



Competition level factor (CLF)

Competition Level	CLF
Olympic Games, ICF World Championships	2
ICF World Cup, Continental Championships & Continental Games	1
ICF Ranking Competition	0.5

Only the Continental Championships from your home continent can be counted as part of the 5 best competitions.

1. General Formula for Race Points

 $ICF points = P \times CLF$

CALCULATION OF POINTS FOR FEMALE ATHLETES DURING PREGNANCY

The points for an Athlete who becomes pregnant will be frozen at the value of the first release date following the time they cease competition. The Athletes points will remain at this value for the next 24-month period and they will retain the ICF Ranking relevant to this point value.

The Athletes Federation must write to the ICF Secretary General and the Chair of the Canoe Slalom Committee to advise that their Athlete will not be competing due to pregnancy, what date they expect to cease competition and that they wish their ICF Ranking points to be frozen for up to a 24 month period. They must also provide a medical certificate confirming the pregnancy.

If the Athlete returns to competition within 24 months, they will earn points and be newly ranked. Their new post pregnancy competitions will be used in the calculation of their ICF Ranking. In the first instance the points earned at their first post pregnancy competition will be combined with the best 4 of their pre pregnancy races to produce a new ranking. Then the two new competitions plus their best 3 pre-pregnancy points etc. Once they have competed in 5 competitions post pregnancy their ranking will be calculated on these 5 competitions and all the points from the pre pregnancy races will be removed.

In all cases, 12 months after the Athlete has recommenced competition all the points earned prior to the pregnancy will no longer be counted and will be removed. The ranking will be calculated on any points earned since returning to competition and the Athlete will be ranked accordingly.

If after 24 months the Athlete does not return to competition the points earned from pre pregnancy races will be deleted and the Athlete will be removed from the ranking list at the next release date.

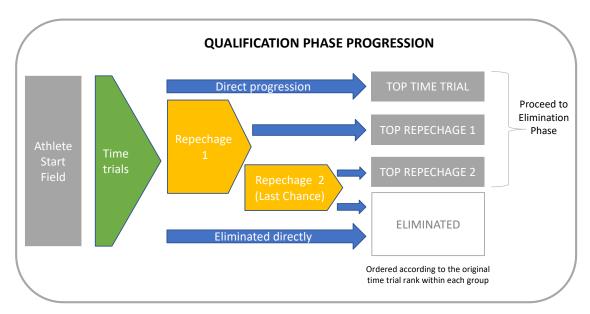


APPENDIX 5 – World Cup Entry Policy

To enter an ICF Canoe Slalom World Cup in Canoe & Kayak events in 2023 an Athlete must be listed on the current ICF Canoe & Kayak World Ranking.

APPENDIX 6 - Kayak Cross Qualification Phase Format

The Qualification phase must include the Time Trials and may also include Repechage 1 & 2. Athletes may be eliminated at the end of Time Trials or Repechage 2 (Last Chance); see diagram below.



From the Time Trials some Athletes will progress directly to the Elimination Phase based on their Time Trial rank. If no repechage system is in place, then the remainder will be directly eliminated.

If using a Repechage system then the identified number of Athletes, depending on entries (see tables below), will proceed through Repechage 1 and Repechage 2 (Last Chance) where they will have the possibility to qualify for the Elimination Phase and/or be re-ranked.

Following the Qualification Phase first, all the Athletes who qualified directly from the Time Trial component will be ranked, followed by Athletes who qualified via Repechage 1 then the Athletes from Repechage 2 (Last Chance) and finally Athletes who are eliminated.

In each Qualification Phase grouping (Time Trials, Repechage 1 or 2 or eliminated Athletes) Athletes will be ranked within each group based on their original Time Trial rank. Eg In Repechage 1 all first placed Athletes will be ranked by their Time Trial rank above all second placed Athletes and the same process for Repechage 2 (Last Chance) until all places are filled.

Athletes eliminated directly from the Time Trial will be ranked, by their time trial rank, below all athletes eliminated in Repechage 2 (Last Chance). From Repechage 2 (Last Chance) all eliminated athletes ranked 2nd will be ranked above all eliminated athletes ranked 3rd etc.



All other rules as outlined in Chapter 16, but not specifically covered in this appendix, apply during Repechage 1 & 2.

When using the Repechage system, the tables below show how many Athletes will progress from Time trials directly, or Repechage 1 or 2 based on the number of entries.

Qualification Phase Time Trial and Repechage 1 & 2 Configuration									
Entries	>41	41	40	39	38	37	36	35	34
Athletes eliminated directly from Time trial based on rank	>3	3	2	1	0	1	0	1	0
Time trial rank selected directly for Elimination phase	22	22	22	22	22	20	20	18	18
Time trial rank selected for Repechage 1	16	16	16	16	16	16	16	16	16
Bracket	4*4	4*4	4*4	4*4	4*4	4*4	4*4	4*4	4*4
Repechage 1 selected for Elimination phase (top two Athletes from each bracket)	8	8	8	8	8	8	8	8	8
Repechage 2 (Last Chance)	8	8	8	8	8	8	8	8	8
Bracket	2*4	2*4	2*4	2*4	2*4	2*4	2*4	2*4	2*4
Repechage 2 (Last Chance) selected for Elimination phase	2	2	2	2	2	4	4	6	6
Total qualified for Elimination	32	32	32	32	32	32	32	32	32
Total eliminated from Repechage 1 & 2	>9	9	8	7	6	5	4	3	2

Entries	33	32	31	30	29	28	27	26	25
Athletes eliminated directly from Time trial based on rank	5	4	3	2	1	0	1	0	1
Time trial rank selected directly for Elimination phase	12	12	12	12	12	12	10	10	8
Time trial rank selected for Repechage 1	16	16	16	16	16	16	16	16	16
Bracket	4*4	4*4	4*4	4*4	4*4	4*4	4*4	4*4	4*4
Repechage 1 selected for Elimination phase (top two Athletes from each bracket)	8	8	8	8	8	8	8	8	8
Repechage 2 (Last Chance)	8	8	8	8	8	8	8	8	8
Bracket	2*4	2*4	2*4	2*4	2*4	2*4	2*4	2*4	2*4
Repechage 2 (Last Chance) selected for Elimination phase	4	4	4	4	4	4	6	6	8
Total qualified for Elimination	24	24	24	24	24	24	24	24	24
Total eliminated from repechage 1 & 2	9	8	7	6	5	4	3	2	1



Entries	24	23	22	21	20	19	18	17	16
Athletes eliminated directly from Time trial based on rank	0	0	0	0	0	0	0	0	0
Time trial rank selected directly for Elimination phase	8	7	6	5	4	3	2	1	0
Time trial rank selected for Repechage 1	16	16	16	16	16	16	16	16	16
Bracket	4*4	4*4	4*4	4*4	4*4	4*4	4*4	4*4	4*4
Repechage 1 selected for Elimination phase (top two Athletes from each bracket)	8	8	8	8	8	8	8	8	8
Repechage 2 (Last Chance)	8	8	8	8	8	8	8	8	8
Bracket	2*4	2*4	2*4	2*4	2*4	2*4	2*4	2*4	2*4
Repechage 2 (Last Chance) selected for Elimination phase	8	8	8	8	8	8	8	8	8
Total qualified for Elimination	24	23	22	21	20	19	18	17	16
Total eliminated from repechage 1 & 2	0	0	0	0	0	0	0	0	0

APPENDIX 7 – Kayak Cross event format at the Olympic Games

At the Olympic Games, the Kayak Cross Qualification phase must be run with a repechage phase as described in the Appendix 6

The Elimination phase must be run according to the bracket table described in the Appendix 8-B.

The Elimination phase will include a small final for each event (WX1 and MX1). The small final will be held between the Semifinals and the Final according the bracket table described in the Appendix 8-D.



APPENDIX 8 – Kayak Cross bracket tables

The progressions from the Kayak Cross Qualification phase to the brackets of the Elimination Phase will be as follows:

- If the Qualification phase is run with Time Trials only, refer to sub-appendix 8-A
- If the Qualification phase is run with a repechage (see Appendix 6), refer to subappendix 8-B and 8-C
- If the Elimination phase is run with a Small Final, refer to sub-appendix 8-D

8-A Brackets for Elimination phase (Time Trial only)

Number of Participants	Progressing from Qualification Phase	1 st Round	Number per bracket	Bracket Table
32 +	32	Heats	4	A
31 > 24	24	Heats	3	В
23 > 16	16	Quarter finals	4	С
15 >12	12	Quarter finals	3	D
11 > 8	8	Semi final	4	Е
7 >6	6	Semi Final	3	F
5 > 4	4	Final	4	G
3	3	Final	3	G
Less than 3	No event			

8-B Brackets for Elimination phase (Time Trial + Repechage)

Number of Participants	Progressing from Qualification Phase	1 st Round	Number per bracket	Bracket Table
34 +	32	Heats	4	Α
33 > 24	24	Heats	3	В
23 > 16	23 > 16	Heats	3-2	В



8-C Brackets for Repechage phases

In case of a repechage during the Qualification phases, the progressions from Time trials Phase to the brackets of the Repechage 1 and Repechage 2 (Last Chance) will be as follows:

Progressing from Time trial	Round	Number per bracket	Bracket Table	
16	Repechage 1	4	С	

Progressing after repechage 1	Round	Number per bracket	Bracket Table
8	Repechage 2 (Last Chance)	4	E

For Repechage 1 and 2 (Last Chance), ranking of athletes into each bracket is done based on the time trial rank.

The best ranked athlete will be considered as being ranked at $n^{\circ}1$ for the purpose of filling the brackets in the repechage phases of the competition (Bracket C or E), the next ranked athlete becomes $n^{\circ}2$ etc.

8-D Brackets for Small Final

In case of a Small Final in the Elimination phases, the progression from the two Semifinals to the brackets of the Small Final will be as follows:

Progressing from Semifinals	Round	Number per bracket	Bracket Table
4	Small Final	4	Н



Bracket example A

Heats	Quarterfinals	Semifinals	Final	l

HEAT 1 (H1)	Bib n°	Color
1st in Qualification	1	R
16th in Qualification	16	G
17th in Qualification	17	В
32nd in Qualification	32	Υ

HEAT 2 (H2)	Bib n°	Color
8th in Qualification	8	R
9th in Qualification	9	G
24th in Qualification	24	В
25th in Qualification	25	Υ

HEAT 3 (H3)	Bib n°	Color
5th in Qualification	5	R
12nd in Qualification	12	
21st in Qualification	21	В
28th in Qualification	28	Υ

HEAT 4 (H4)	Bib n°	Color
4th in Qualification	4	R
13th in Qualification	13	G
20th in Qualification	20	В
29th in Qualification	29	Υ

HEAT 5 (H5)	Bib n°	Color
3rd in Qualification	3	R
14th in Qualification	14	G
19th in Qualification	19	В
30th in Qualification	30	Υ

HEAT 6 (H6)	Bib n°	Color
6th in Qualification	6	R
11th in Qualification	11	G
22nd in Qualification	22	В
27th in Qualification	27	Υ

HEAT 7 (H7)	Bib n°	Color
7th in Qualification	7	R
10th in Qualification	10	G
23rd in Qualification	23	В
26th in Qualification	26	Υ

HEAT 8 (H8)	Bib n°	Color
2nd in Qualification	2	R
15th in Qualification	15	G
18th in Qualification	18	В
31st in Qualification	31	Υ

Quaterfinal 1 (QF1)	Bib n°	Color
1st in H1 or H2	lowest bib	R
1st in H1 or H2	highest bib	G
2nd in H1 or H2	lowest bib	В
2nd in H1 or H2	highest bib	Υ

Quaterfinal 2 (QF2)	Bib n°	Color
1st in H3 or H4	lowest bib	R
1st in H3 or H4	highest bib	G
2nd in H3 or H4	lowest bib	В
2nd in H3 or H4	highest bib	Υ

Quaterfinal 3 (QF3)	Bib n°	Color
1st in H5 or H6	lowest bib	R
1st in H5 or H6	highest bib	G
2nd in H5 or H6	lowest bib	В
2nd in H5 or H6	highest bib	Υ

Quaterfinal 4 (QF4)	Bib n°	Color
1st in H7 or H8	lowest bib	R
1st in H7 or H8	highest bib	G
2nd in H7 or H8	lowest bib	В
2nd in H7 or H8	highest bib	Υ

Semifinal 1 (SF1)	Bib n°	Color
1st in QF1 or QF2	lowest bib	R
1st in QF1 or QF2	highest bib	G
2nd in QF1 or QF2	lowest bib	В
2nd in QF1 or QF2	highest bib	Υ

Final (F)	Bib n°	Color
1st in SF1 or SF2	lowest bib	R
1st in SF1 or SF2	highest bib	G
2nd in SF1 or SF2	lowest bib	В
2nd in SF1 or SF2	highest bib	Υ

Semifinal 2 (SF2)	Bib n°	Color
1st in QF3 or QF4	lowest bib	R
1st in QF3 or QF4	highest bib	G
2nd in QF3 or QF4	lowest bib	В
2nd in QF3 or QF4	highest bib	Υ



Bracket example B

24 boats quality from the additional fluse						
Heats		Quarterfinals		Semifinals		Final

HEAT 1 (H1)	Bib n°	Color
1st in Qualification	1	R
16th in Qualification	16	G
17th in Qualification	17	В

HEAT 2 (H2)	Bib n°	Color
8th in Qualification	8	R
9th in Qualification	9	
24th in Qualification	24	В

HEAT 3 (H3)	Bib n°	Color
5th in Qualification	5	R
12nd in Qualification	12	G
21st in Qualification	21	В

HEAT 4 (H4)	Bib n°	Color
4th in Qualification	4	R
13th in Qualification	13	
20th in Qualification	20	В

HEAT 5 (H5)	Bib n°	Color
3rd in Qualification	3	R
14th in Qualification	14	G
19th in Qualification	19	В

HEAT 6 (H6)	Bib n°	Color
6th in Qualification	6	R
11th in Qualification	11	G
22nd in Qualification	22	В

HEAT 7 (H7)	Bib n°	Color
7th in Qualification	7	R
10th in Qualification	10	G
23rd in Qualification	23	В

HEAT 8 (H8)	Bib n°	Color
2nd in Qualification	2	R
15th in Qualification	15	
18th in Qualification	18	В

Quaterfinal 1 (QF1)	Bib n°	Color
1st in H1 or H2	lowest bib	R
1st in H1 or H2	highest bib	G
2nd in H1 or H2	lowest bib	В
2nd in H1 or H2	highest bib	Υ

Quaterfinal 2 (QF2)	Bib n°	Color
1st in H3 or H4	lowest bib	R
1st in H3 or H4	highest bib	G
2nd in H3 or H4	lowest bib	В
2nd in H3 or H4	highest bib	Υ

Quaterfinal 3 (QF3)	Bib n°	Color
1st in H5 or H6	lowest bib	R
1st in H5 or H6	highest bib	G
2nd in H5 or H6	lowest bib	В
2nd in H5 or H6	highest bib	Υ

Quaterfinal 4 (QF4)	Bib n°	Color
1st in H7 or H8	lowest bib	R
1st in H7 or H8	highest bib	G
2nd in H7 or H8	lowest bib	В
2nd in H7 or H8	highest bib	Υ
	+	

Semifinal 1 (SF1)	Bib n°	Color
1st in QF1 or QF2	lowest bib	R
1st in QF1 or QF2	highest bib	G
2nd in QF1 or QF2	lowest bib	В
2nd in QF1 or QF2	highest bib	Υ

Final (F)	Bib n°	Color
1st in SF1 or SF2	lowest bib	R
1st in SF1 or SF2	highest bib	G
2nd in SF1 or SF2	lowest bib	В
2nd in SF1 or SF2	highest bib	Υ

Semifinal 2 (SF2)	Bib n°	Color
1st in QF3 or QF4	lowest bib	R
1st in QF3 or QF4	highest bib	G
2nd in QF3 or QF4	lowest bib	В
2nd in QF3 or QF4	highest bib	Υ



Bracket example C

<u> </u>		_	
Quarterfinals	Semifinals		Final

Quaterfinal 1 (QF1)	Bib n°	Color
1st in Qualification	1	R
8th in Qualification	8	G
12nd in Qualification	12	В
16th in Qualification	16	Υ

Semifinal 1 (SF1)	Bib n°	Color
1st in QF1 or QF2	lowest bib	R
1st in QF1 or QF2	highest bib	G
2nd in QF1 or QF2	lowest bib	В
2nd in QF1 or QF2	highest bib	Υ

Quaterfinal 2 (QF2)	Bib n°	Color
4th in Qualification	4	R
5th in Qualification	5	G
9th in Qualification	9	В
13rd in Qualification	13	Υ

Final (F)	Bib n°	Color
1st in SF1 or SF2	lowest bib	R
1st in SF1 or SF2	highest bib	G
2nd in SF1 or SF2	lowest bib	В
2nd in SF1 or SF2	highest bib	Υ

Quaterfinal 3 (QF3)	Bib n°	Color
3rd in Qualification	3	R
6th in Qualification	6	G
10th in Qualification	10	В
14th in Qualification	14	Υ

Semifinal 2 (SF2)	Bib n°	Color
1st in QF3 or QF4	lowest bib	R
1st in QF3 or QF4	highest bib	G
2nd in QF3 or QF4	lowest bib	В
2nd in QF3 or QF4	highest bib	Υ

Quaterfinal 4 (QF4)		Bib n°	Color
2nd	in Qualification	2	R
7th	in Qualification	7	G
11th	in Qualification	11	В
15th	in Qualification	15	Υ



Bracket example D

Quarterfinals	Semifinals	Final

Quaterfinal 1 (QF1)	Bib n°	Color
1st in Qualification	1	R
8th in Qualification	8	G
12nd in Qualification	12	В

Semifinal 1 (SF1)	Bib n°	Color
1st in QF1 or QF2	lowest bib	R
1st in QF1 or QF2	highest bib	G
2nd in QF1 or QF2	lowest bib	В
2nd in QF1 or QF2	highest bib	Υ

Quaterfinal 2 (QF2)	Bib n°	Color
4th in Qualification	4	R
5th in Qualification	5	G
9th in Qualification	9	В

Final (F)	Bib n°	Color
1st in SF1 or SF2	lowest bib	R
1st in SF1 or SF2	highest bib	G
2nd in SF1 or SF2	lowest bib	В
2nd in SF1 or SF2	highest bib	Υ

Quaterfinal 3 (QF3)		Bib n°	Color
3rd in C	Qualification	3	R
6th in C	Qualification	6	G
10th in G	Qualification	10	В

Semifinal 2 (SF2)	Bib n°	Color
1st in QF3 or QF4	lowest bib	R
1st in QF3 or QF4	highest bib	G
2nd in QF3 or QF4	lowest bib	В
2nd in QF3 or QF4	highest bib	Υ

Quaterfinal 4 (QF4)		Bib n°	Color
2nd	in Qualification	2	R
7th	in Qualification	7	G
11th	in Qualification	11	В



Bracket example E

8 boats qualify from the Qualification Phase

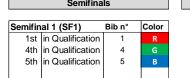
Semifinals			
Semifinal 1 (SF1)	Bib n°	Color	
1st in Qualification	1	R	
4th in Qualification	4	G	
5th in Qualification	5	В	
8th in Qualification	8	Υ	

Final (F)	Bib n°	Color
Final (F)	DID II	Color
1st in SF1 or SF2	lowest bib	R
1st in SF1 or SF2	highest bib	G
2nd in SF1 or SF2	lowest bib	В
2nd in SF1 or SF2	highest bib	Υ

Semifir	al 2 (SF2)	Bib n°	Color
2nd	in Qualification	2	R
3rd	in Qualification	3	G
6th	in Qualification	6	В
7th	in Qualification	7	Υ

Bracket example F

6 boats qualify from the Qualification Phase Semifinals Fina

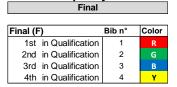


Final (F)	Bib n°	Color
1st in SF1 or SF2	lowest bib	R
1st in SF1 or SF2	highest bib	G
2nd in SF1 or SF2	lowest bib	В
2nd in SF1 or SF2	highest bib	Υ

Semifin	al 2 (SF2)	Bib n°	Color
2nd	in Qualification	2	R
3rd	in Qualification	3	G
6th	in Qualification	6	В

Bracket example G

3-4 boats qualify from the Qualification Phase



Less than 3 boats no event.



Bracket example H

4 boats from the Semifinals for Small Final

Semifinals		
	2	
Semifinal 1 (SF1)	Bib n°	Color
1st in QF1 or QF2	lowest bib	R
1st in QF1 or QF2	highest bib	G
2nd in QF1 or QF2	lowest bib	В
2nd in QF1 or QF2	highest bib	Υ

Small Final (F)	Bib n°	Color
3rd in SF1 or SF2	lowest bib	R
3rd in SF1 or SF2	highest bib	G
4th in SF1 or SF2	lowest bib	В
4th in SF1 or SF2	highest bib	Υ

Small Final

Final (F)	Bib n°	Color
1st in SF1 or SF2	lowest bib	R
1st in SF1 or SF2	highest bib	G
2nd in SF1 or SF2	lowest bib	В
2nd in SF1 or SF2	highest bib	Υ

Final

Semifinal 2 (SF2)	Bib n°	Color
1st in QF3 or QF4	lowest bib	R
1st in QF3 or QF4	highest bib	G
2nd in QF3 or QF4	lowest bib	В
2nd in QF3 or QF4	highest bib	Υ